

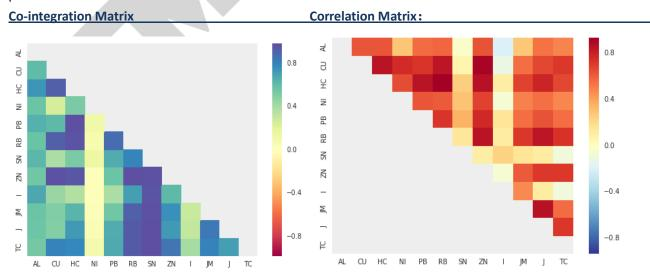
SMM Quantitative Trading Strategy

Contract		Arbitrage Type	
Non-Ferrous	SHFE Copper	None	
	SHFE Aluminum	None	
	SHFE Lead	None	
	SHFE Zinc	Inter-Commodity	
	SHFE Nickel	None	
Ferrous	SHFE Steel Rebar	None	
	SHFE Hot-rolled coil	Inter-Commodity	
	DCE Iron Ore	None	
	DCE Coke	None	
	DCE Coking Coal	None	
	ZCE Thermal Coal	None	

Source: SHFE, SMM

Methodology:

In this report, we use the statistical arbitrage strategy to find the historically correlated underlying assets, the profitability of pairs trading is selected by using the co-integration method in China's commodity market over the period of 2017 to 2018.



Source: SMM

Note: Darker colors indicate higher correlation/co-integration



In this report, in order to select potential underlying assets for pairs trading, the two-stage correlation and cointegration approach was used. We choose the high-correlated pairs ($\rho > 0.80$) as follows:

Table1: Selected Correlation Matrix

	CU	ZN	НС	RB	NI	РВ
CU	1.0000	0.9340	0.8656	0.8550	0.8294	0.7373
ZN	0.9340	1.0000	0.8789	0.8682	0.8326	0.8077
HC	0.8656	0.8789	1.0000	0.9357	0.7372	0.8630
RB	0.8550	0.8682	0.9357	1.0000	0.7002	0.7403
NI	0.8294	0.8326	0.7372	0.7002	1.0000	0.6475
РВ	0.7373	0.8077	0.8630	0.7403	0.6475	1.0000

Source: SMM

The second step is to apply the unit root test (in this case, the ADF method is applied) to identify the feasibility of the potential trading pairs, and then we use linear regression to determine the integration equation (in mt).

After standardising the residuals series, we determine the long/short position of each portfolio as follows:

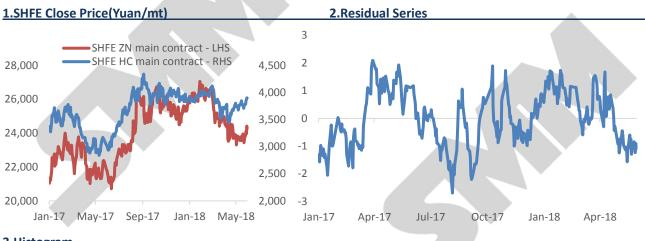
Table2: Trading Pairs

Contract	Trading Pair	Portfolio	Position
SHFE Zinc	SHFE Hot-rolled coil	ZN1807-5*HC1810	Long

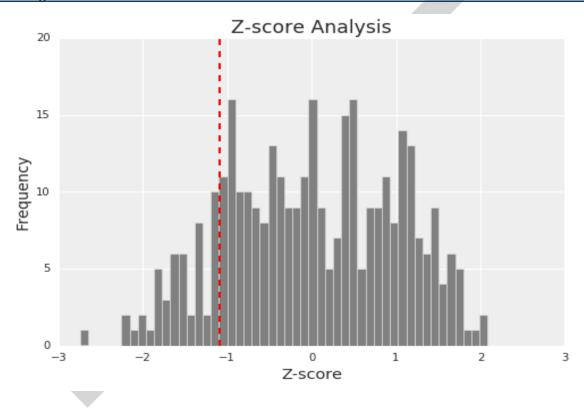


SHFE zinc pair trading analysis

ZN1807-5*HC1810







Dash line: Current z-score by May 28,2018

Source: SHFE, SMM

Statistical arbitrage analysis: By May 28,2018, the standardised residual of the corresponding portfolio ZN1807-5*HC1810 is -1.08 which is **higher than 85%** of the sample observed. **Thus, SMM forecasts the spread to revert to the previous mean.**

Recommended strategy: Take the long position of the portfolio and close the position when the standardised residual close to zero.



The information contained in this report is only as current as of the date indicated and may be superseded by subsequent market events or for other reasons. Neither the author nor SMM undertakes to advise you of any changes in the views expressed herein.

The views and opinions expressed in this report are not related to any specific trading strategy that SMM offers. It is being provided merely to provide a framework to assist in the implementation of an investor's own analysis and investor's own view on the topic discussed herein.

Past performance is no guarantee of future results.

For more information, please contact:

Email: service.en@smm.cn

Tel: +86 021-51550306